

# Researcher Profile Report

# Mapping Study of Development Researchers in Ireland May – September 2014

presented to the DSAI AGM on 27<sup>th</sup> November 2014

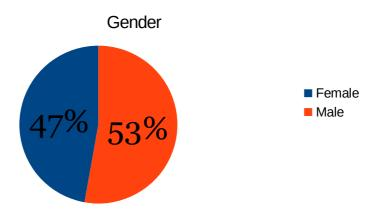
conducted by

Deirdre Healy Kimmage Development Studies Centre

on behalf of the Development Studies Association of Ireland

#### Gender

Gender Number of Respondents		
Male	56	53%
Female	50	47%



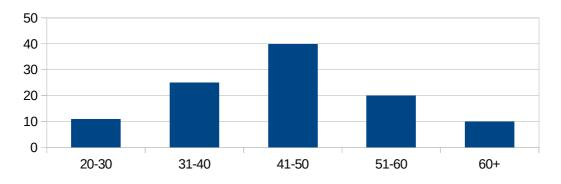
As this graph

shows there is very little difference in the gender of researchers with an almost equal number of men and women engaged with development research.

#### Age Range

Age Ranges	Number of Respondents	
Aged 20-30 years	11	10.3%
Aged 31- 40 years	25	23.5%
Aged 41 -50 years	40	37.8%
Aged 51 – 60 years	20	18.9%
Over 60 years	10	9.4%

#### Age Range

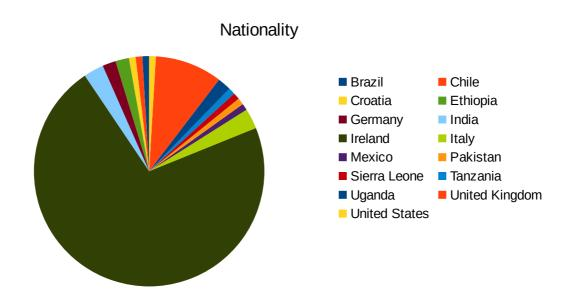


Almost 40% of researchers are between 41- 50 years of age. With an almost equal number of researchers retiring as entering into the sector.

### **Nationality**

Nationality	Number of Respondents	
Ireland	76	71.6%
UK	10	9.4%
India	3	2.8%
Italy	3	2.8%
Ethiopia	2	2%
Germany	2	2%
Uganda	2	2%

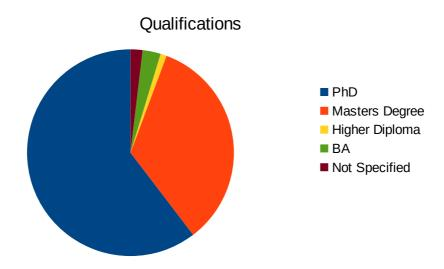
Nationalities with one respondent include: Brazil, Chile, Croatia, Mexico, Pakistan, Sierra Leone, Tanzania and USA.



Unsurprisingly the majority of researchers are Irish at 70%. There are significant numbers from outside of Ireland which reflects the heterogeneous nature of Ireland's population.

### **Qualifications**

Highest Qualification Obtained	Number of Respondents	
Ph.D.	64	60%
Masters Degree	36	34%
Higher Diploma	1	1%
BA	3	3%
Not Specified	2	2%

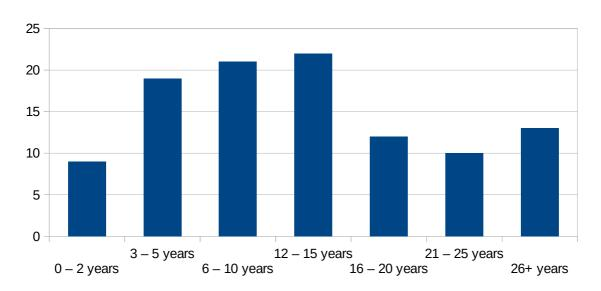


60% of the respondents have Ph.D and it should be noted that a significant number of the MA students are currently studying in a Ph.D programme.

## Years of Research Experience

Years of Experience	Number of Respondents	
0 – 2 years	9	8.5%
3 – 5 years	19	18%
6 – 10 years	21	20%
12 – 15 years	22	21%
16 – 20 years	12	11%
21 – 25 years	10	9.5%
26+ years	13	12%

### Years of Experience



The data shows that there respondent have significant research experience.

# Institution/Organisation

Respondents with Academic Institutions	85	80%
Respondents with NGOs & other organisations	21	20%

## **Academic Institutions/Organisations**

Academic Institutions	Number of Respondents	As % of Total Respondents	As % within Academic Institutions
Trinity College Dublin	19	18%	22%
University College Dublin	12	11%	14%
Dublin City University	10	9%	10.5%
NUI Maynooth	7	6.6%	8.2%
University College Cork	6	5.6%	7%
NUI Galway	5	4.7%	5.9%
Royal College of Surgeons in Ireland	5	4.7%	5.9%
University of Limerick	5	4.7%	5.9%
Kimmage Development Studies Centre	3	2.8%	3.5%
St Patrick's College	3	2.8%	3.5%
Mary Immaculate College	2	2%	2.5%
Dublin Institute of Technology	1	1%	1.2%
Liverpool School of Tropical Medicine	1	1%	1.2%
Queen University	1	1%	1.2%
St Angela's College, Sligo	1	1%	1.2%
University College London	1	1%	1.2%
University of Ulster	1	1%	1.2%
Retired	2	2%	2.5%
Total	85		

## Non-Academic Organisation:

Organisation Type	Number of Respondents	
National NGOs	4	3.8%
Development Education	4	3.8%
INGOs	3	3%
Statutory Agency	3	3%
Independent	3	39%
UN Agencies	2	2%
Missionary/Faith Based	2	2%
Total	21	

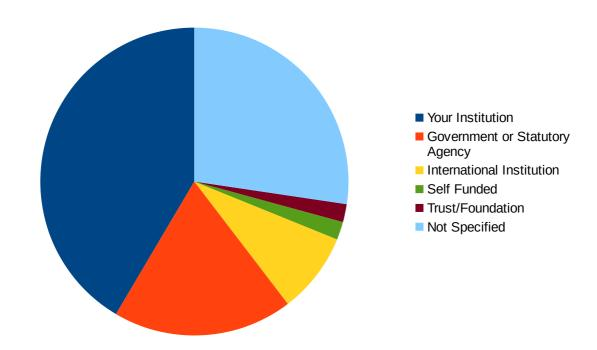
Organisation	Number of Respondents
Comhlamh	3
Centre of Global Education, Belfast	1
Concern	1
DESSA – Disability Equality Specialist Support Agency	1
Disability Action	1
Health Service Executive (HSE)	1
Involve – Voice of the Traveller	1
Medical Missionaries of Mary	1
Misean Cara	1
Oxfam Ireland	1
Riordan Economics	1
Sentio Consulting	1
Social Justice Ireland	1
Sport4Development	1
Sports Against Racism	1
Teagasc	1
UNDP	1
UNICEF	1
Independent	1
Total	21

### **Research Funding**

Funding Body	Number of Respondents	
Your Institution	44	41.5%
Government or Statutory Agency	20	18.8%
International Institution	9	8.5%
Self Funded	2	2%
Trust/Foundation	2	2%
Not Specified	29	27.3%

Other Funders identified (some as secondary funders)

My institution (2), EU (2), Irish Aid (3) Academy in Finland, ACP Bizclim, ERC, ERF, EPA, Individual Awards, IRCHSS, Irish Research Council, Luxembourg AFR, Marie Currie Fellowship, Post Soviet Tensions, Other Universities, RIA, Teagasc, Trocaire, Vita, WHO



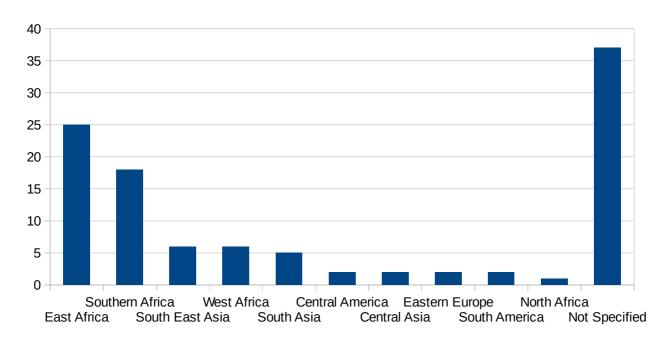
40% of respondents identified their own institution and the primary funder of their research with another 19% identifying funding coming from Government or Statutory Agencies. Many respondent identified that more than one funder for a specific research project.

### **Regional Focus of Research**

A third of respondents did not specify a regional or country focus although more than one country was open for selection, the reason for this aren't immediately clear and further investigation may be needed.

Regional Focus	Number of Respondents	
East Africa	25	23.5%
Southern Africa	18	17%
South East Asia	6	5.6%
West Africa	6	5.6%
South Asia	5	4.7%
Central America	2	2%
Central Asia	2	2%
Eastern Europe	2	2%
South America	2	2%
North Africa	1	1%
Not Specified	37	35%

### Regional Focus



**Country Focus** 

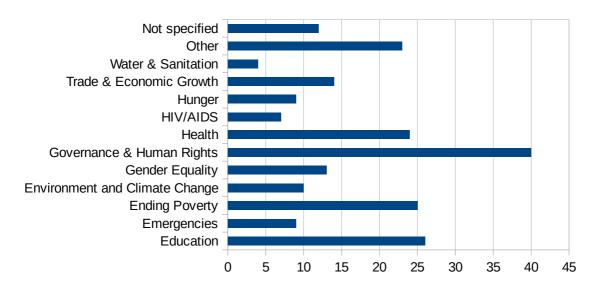
	Country	Number of Respondents	
1.	Ireland	18	17%
2.	Malawi	12	11.3%
3.	Tanzania	9	8.5%
4.	Kenya	7	6.6%
5.	Ethiopia	6	5.5%
6.	Rwanda	6	5.5%
7.	Uganda	6	5.5%
8.	India	5	4.7%
9.	South Africa	5	4.7%
10.	Zambia	4	3.7%
11.	Mozambique	3	2.8%
12.	Sierra Leone	3	2.8%
13.	Kazakhstan	2	2%
14.	Nepal	2	2%
15.	Nigeria	2	2%
16.	Philippines	2	2%
17.	Thailand	2	2%
18.	UK	2	2%
19.	Angola	1	1%
20.	Burundi	1	1%
21.	Colombia	1	1%
22.	DRC	1	1%
23.	Egypt	1	1%
24.	Georgia	1	1%
25.	Indonesia	1	1%
26.	Kyrgyzstan	1	1%
27.	Liberia	1	1%
28.	Malaysia	1	1%
29.	Myanmar	1	1%
30.	Pakistan	1	1%
31.	Panama	1	1%
32.	Serbia	1	1%
33.	Sudan	1	1%
34.	Tajikistan	1	1%
35.	Timor Leste	1	1%
36.	Turkmenistan	1	1%
37.	USA	1	1%
38.	Uzbek	1	1%
39.	Vietnam	1	1%
40.	Yemen	1	1%
41.	Zimbabwe	1	1%
	Not Specified	34	32%

### **Broad Categories**

Respondents were requested to situated their research within these broad categories. These categories were aligned with Irish Aid current priority areas. Over 20% stated that their research areas are outside of the categories given and 11% did not specify and this reflect that some of these respondents are not currently engaged with a research project.

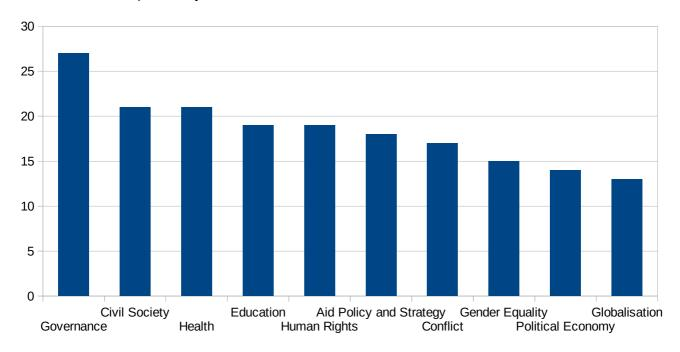
Broad Categories	Number of Respondents	
Education	26	24%
Emergencies	9	8.5%
Ending Poverty	25	23.5%
Environment and Climate Change	10	9.4%
Gender Equality	13	12%
Governance & Human Rights	40	37.7%
Health	24	22.6%
HIV/AIDS	7	6.6%
Hunger	9	8.5%
Trade & Economic Growth	14	13.2%
Water & Sanitation	4	3.7%
Other	23	21.6%
Not specified	12	11.3%

### **Broad Categeorgies**



### **Key Words**

Respondents were asked to select up to five key words from a list of 50: These are the <u>top ten</u> key words chosen the most often:



Key Words	Times Selected	%
Governance	27	25.5%
Civil Society	21	19.8%
Health	21	19.8%
Education	19	17.9%
Human Rights	19	17.9%
Aid Policy and Strategy	18	16.9%
Conflict	17	16%
Gender Equality	15	14%
Political Economy	14	13.2%
Globalisation	13	12.2%

A quarter of all respondents indicated that their research is focussed on Governance with another fifth involved in the areas of Civil Society and Health. As respondents were asked to select up to five key words these areas are therefore not mutually exclusive.

Respondents requested to assign 5 keys words from a list of 50. Twelve respondents did not select any key words.

Key Words	Times Selected
Advocacy	7
Agriculture	10
Aid Policy & Strategy	18
Anthropology	10
Communications	8
Change Management	4
Civil Society	21
Children	9
Conflict	17
Disability	6
Economics	10
Education	19
Emergency Response	5
Environment/Climate Change	11
Ethics	5
Finance	0
Fragile States	8
Gender Based Violence	3
Gender Equality	15
Globalisation	13
Governance	27
Health	21
HIV/AIDS	7
Human Rights	19
Hunger	5
ICT	7
Knowledge Management	4
Land Reform	0
Livelihoods & Resilience	7
Project/Programme Management	2
Public/Private Partnerships	2
Media	5

Key Words	Times Selected	
Micro Finance	0	
Migration	3	
Minorities	4	
Natural Resource Management	3	
Rural Development	9	
Peace & Security	10	
Political Economy	14	
Population	2	
Poverty Reduction	9	
Sciences	0	
Social Inclusion	8	
Social Protection	5	
Taxation	2	
Technology	3	
Trade & Economic Growth	6	
Urbanisation	1	
Water & Sanitation	2	
Youth	4	

	Other Ke	y Word	ls Sug	gested	
1	Abortion		36	Epidemiology	
2	Active Learning		37	Ethnic Minorities	
3	Adaptive Theory		38	European	
4	African Democracy		39	Equality	2
5	Autoethnography		40	Faith	
6	Basis of Development		41	FDI	
7	Bee-keeping Development		42	Food Security	
8	BEPS		43	Gender Main-streaming	
9	Business Climate		44	Geography	
10	Business & Development		45	GIS	
11	Capacity Development	4	46	Global Citizenship	2
12	Children's Voices		47	Global Justice	
13	Civic Education		48	Health Policy	
14	Combating Racism		49	Health Promotion	
15	Collective Action		50	Health Systems	
16	Communities of Practice		51	Health Workforce	
17	Community Development		52	History	
18	Comparative		53	History of Development	
19	Conflict Management		54	Human Security	2
20	Conflict Transformation		55	Humanitarian Action	2
21	Controversial Issues		56	Inequality	
22	Critical Realism		57	Identity	
23	Deliberation		58	Infectious Diseases	
24	Democratisation		59	Information Systems	
25	Democracy	4	60	Irish Travellers	
26	Development		61	Journalism	
27	Development Discourses		62	Justice	3
28	Development Education	2	63	Malaria	
29	Development Informatics		64	Mapping	
30	Disasters		65	Maternal Health	
31	Discrimination		66	Microsimulation	
32	Educators		67	Methodologies	
33	Empowerment		68	Migration	
34	Emotive & Contested Histories		69	Mobile	
35	Environmental Rights		69	Mobile Health	

	Other Ke	y Word	ls Sug	gested	
70	Morphogenetic Approach		103	Sport & Development	
71	Natural Hazards		104	Stakeholder Management	
72	NGOs	3	105	State Decision-making	
73	North/South		106	State Policy	
74	Nutrition		107	Storytelling	
75	OECD		108	Sustainable Development	
76	Participation	2	109	Teachers	
77	Participatory Approaches to Ed		110	Teaching	
78	Peace Building		111	Transitions	
79	Peace Keeping		112	Transnational Corporations	
80	Phone		113	Vaccines	
81	Political Extremism		114	Volunteering	2
82	Political Reform	2	115	Women	
83	Politics				
84	Policy				
85	Policy Development				
86	Power				
87	Power Analysis				
88	Primary Education				
89	Public Goods				
90	Qualitative				
90	Quality of Life				
91	Recognition of Rights				
92	Reflexive methodology				
93	Refugees & IDPs				
94	Religion	2			
95	Resistance	2			
96	Second Trimester Abortion				
97	Security Development Nexus				
98	Sex Selection				
99	State Building				
100	Social Movements				
101	Social Transformation				
102	Sport				